
# **RF Wall Mounted Touch Panel**

SR-2830RGBDMX



#### Feature

- Backlight, find in the dark
- Glass interface(White & Black)
- Touch sensitive
- Adjust brightness and color











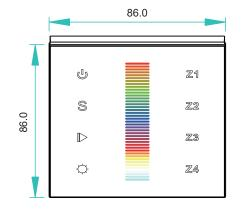


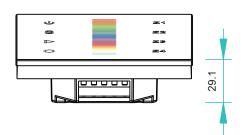
### **Parameter**

#### Remote

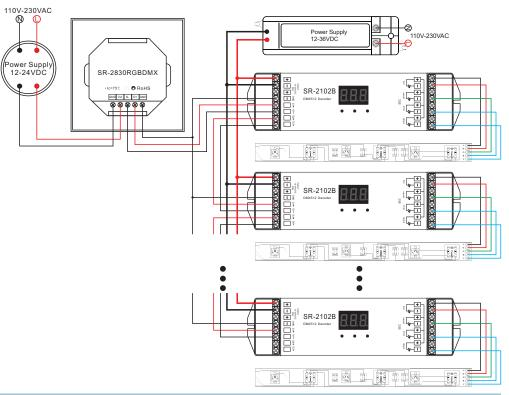
Part No.	Operation Voltage	Operation Frequency	DIMENSIONS ø/h (mm)	Remarks
SR-2830RGBDMX	12-24VDC	434MHz/868MHz	86x86x29.1	Touch Sensor

# **Product Size**

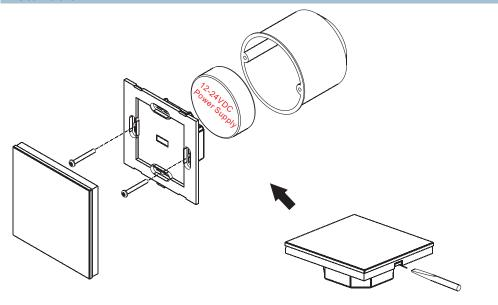




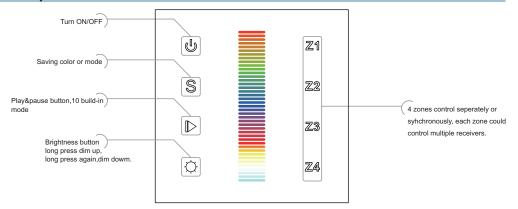
# Wiring diagram



#### Installation



#### **Description of buttons**



#### **Operation**

- Z1 Z2 Z3 Z4 Short press is choose the zone.

  Long press can turn off/on each zone.
- \$ a.Save color :choose a zone or multiple zones from(Z1,Z2,Z3,Z4)  $\rightarrow$  Touch dimming slider to get a favorite color  $\rightarrow$  Hold \$ button over 2 seconds  $\rightarrow$ 
  - The light flicking means successfully saved.
  - b.Save mode:choose a zone or multiple zones from(Z1,Z2,Z3,Z4) → press button,10 build-in modes inside, choose the favorite mode → Hold button over 2 seconds-The light flicking means successfully saved.
  - c.Reply:Short touch button S to replay the color or mode just saved.
- Press Button, mode will run.Press it once,it runs one mode.Press button again,it stops,then press one more time, it will enter next mode.There are total 10 build-ion modes.
- O Long press dim up,Long press again,dim down.

### Safety & Warnings

- 1) The product shall be installed and serviced by a qualified person.
- 2) IP20.Please avoid the sun and rain. When installed outdoors, please ensure it is mounted in a water proof enclosure.
- 3) Always be sure to mount this unit in an area with proper ventilation to avoid overheating.
- 4) Please check if the output voltage of any LED power supplies used comply with the working voltage of the product.
- 5) Never connect any cables while power is on and always assure correct connections to avoid short circuits before switching on.
- 6) Please ensure that the cable is secured tightly in the connector
- 7) For update information please consult your supplier.

#### **Warranty Agreement**

- 1) We provide lifelong technical assistance with this product:
- 5-year warranty. We print date on every products, for example :1125 means year 2011, week 25. The warranty is for free repair or replacement and covers manufacturing faults only.
- For faults beyond the 5-year warranty we reserve the right to charge for time and parts.
- 2) Limited Warrenty
- Any defects caused by wrong operation.
- Any damages caused by unauthorized removal, maintenance, modifying, incorrect connection and replacement of chips.
- Any damages due to transportation, vibration etc. after purchase.
- Any damages caused by earthquake, fire, lightning, pollution and abnormal voltage.
- Any damages caused by negligence, inappropriate storing at high temperatures and humidity or near harmful chemicals.
- Product has been updated
- 3) Repair or replacement as provided under this warranty is the exclusive remedy to the customer.